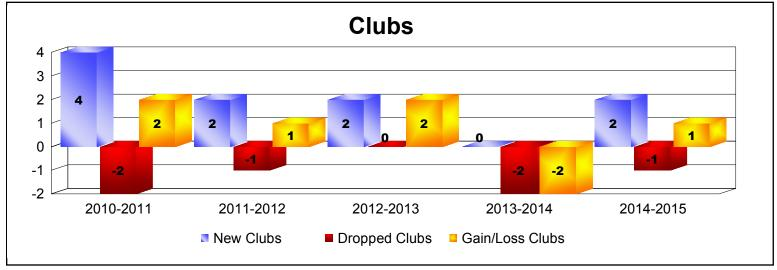
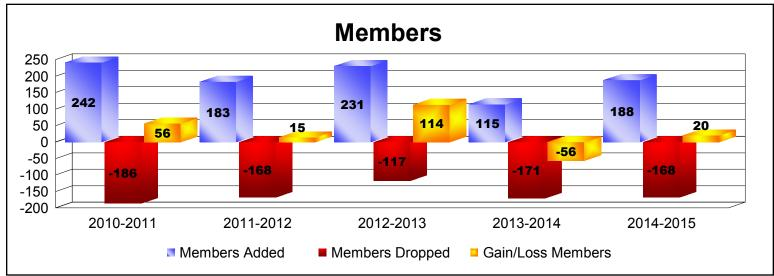
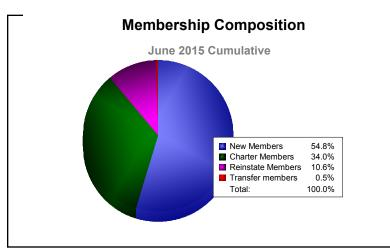
District S 2

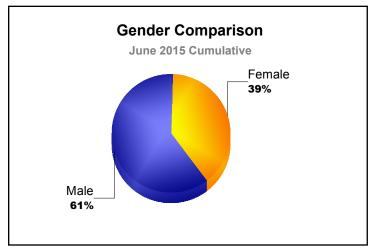
As of June 2015 Cumulative

Year	New Clubs	Dropped Clubs	Gain/ Loss Clubs	New Members	Charter Members	Reinstate Members	Transfer Members	Total Member Added	Total Members Dropped	Gain/ Loss Members
2010-2011	4	-2	2	70	89	83	0	242	-186	56
2011-2012	2	-1	1	117	44	21	1	183	-168	15
2012-2013	2	0	2	202	23	4	2	231	-117	114
2013-2014	0	-2	-2	83	24	7	1	115	-171	-56
2014-2015	2	-1	1	103	64	20	1	188	-168	20
Average	2	-1	1	115	49	27	1	192	-162	30









MBR0065 Page 1 of 1 7/23/2015 9:12:43AM